

WELCOME



A very warm welcome to Berthon Lymington Marina.

We are the perfect destination for short stays, weekend breaks, and extended holidays; or to base your boat from permanently. 10 minutes and you are out into open water. A 5 minute walk and you reach the glorious pubs, bars, cafes, shops and restaurants of Lymington.

Our Marina Manager and his team are on hand to welcome you as soon as you arrive. John's job is to ensure your time with us is as relaxing and enjoyable as possible. All you have to do is ask and his team will make it happen.

Berthon is renowned for being dog-friendly, so we would be delighted to welcome your furry companions too. Step out of the Berthon gate, turn left towards the sea wall and you are straight into prime dog walking territory, with beautiful views across the Solent towards the Isle of Wight.

We hope you enjoy your stay at Berthon. If you need any assistance, just ask. Our staff will always go the extra mile to ensure your stay at Berthon is unsurpassed.

Brian May




FACILITIES

- ▶ Five-star washrooms –
- The only washrooms in Lymington with a choice of shower heads, underfloor heating and hot boxes to warm your towels
- ▶ Concierge service to cater to your every need
- Superfast Wi-Fi
- Widest fairways in the Soleni
- > 24 hour security with cameras around the site
- Laundry facilities
- ▶ Free car parking
- ▶ Town centre location
- ▶ Full service boatyard on site
- ▶ Coffee, bar and social area
- Exclusive events











"THE BEST MARINA ON THE SOUTH COAST"

visiting yacht crew





KEY TO THE MARINA

- 1 Marina Office
- 2 Brokerage and Boatyard Offices
- 3 Washroom and Showers
- 4 Laundry and Disabled Facilities
- 5 Coffee and Bar Area
- 6 Disabled Parking
- 7 Electric Car Charging
- 8 Refueller
- 9 Waste and Recycling
- 10 Cranes and Yard Wall
- 11 Hoist Dock
- 12 VERSADOCK
- 13 BHG Marine
- 14 Gantry 1 (yachts for sale)
- 15 Gantry 2 (yachts for sale)
- 16 Gantry 3 (yachts for sale)
- Fire Extinguisher
- Emergency Ladder

HOW TO FIND US

BY SEA

Berthon is a westerly deep water port on the mainland coast of the Solent, directly opposite Yarmouth on the Isle of Wight. Berthon is 10 minutes upriver opposite the Wight Link Ferry.

BY ROAD

We are 12 miles from the M27 with a scenic drive through the enchanting New Forest. On arrival there is plenty of free, secure parking for customers.

BY TRAIN

Alight at Lymington Town railway station which is 5 minutes walk from the Marina. Regular services connect Lymington to the mainline at Brockenhurst, for direct trains to Waterloo in as little as 1 hour 35 minutes.

BY AIR

40 minutes to Southampton and Bournemouth International Airports. London Heathrow and Gatwick airports are approximately 1.5 hours and 2 hours drive away, respectively.



CONCIERGE SERVICE

While staying with us, our mission is to to help you escape the everyday. Our team of dockmasters are on hand to help. Just ask

- ▶ Laundry collection and delivery service
- Boat valeting interior and exterior
- ▶ Restaurant recommendations and reservations
- ▶ Taxi booking
- Pet walkers
- ▶ Managed boat works and project management
- Guided walks
- ► Luggage or provisions loaded and unloaded on board

Visit the dockmasters office to find out more.










BOATYARD FACILITIES

Unlike most marinas, Berthon runs the adjacent boatyard. We make sure your yachting is as simple as step on and cast off allowing you to escape to the freedom of the sea.

We employ over 180 employees with more than 100 of them highly skilled in state of the art premises, including engineering, plumbing, shipwrights, yacht paint spraying, joinery, rigging, marine electrics and electronics, yacht valeting and dry sailing.

All work is handled through our project managers, who will be your point of contact throughout. Whether you require just a lift and scrub or a complete boat refit, your project manager will ensure the works are carried out on time and to your budget.


























BERTHON

CONTACT US

